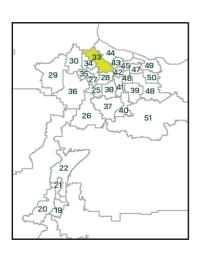
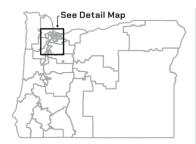
THE DIFFERENCE DUCKS MAKE | 2022 | 10 TRICT | 11 TRICT | 12 TRICT | 12 TRICT | 13 TRICT | 14 TRICT | 15 TRICT







BY THE NUMBERS

DISTRICT 33

204

CURRENT STUDENTS

54

DEGREES AWARDED

UO

NEARLY 22,300

CURRENT STUDENTS

NEARLY

5,500

DEGREES AWARDED

CREATING OREGON'S WORKFORCE

DISTRICT 33

2,813

ALUMNI

STATEWIDE

119,345

ALUMNI LIVING IN OREGON



ECONOMIC FOOTPRINT



SPINOUT COMPANIES

UO students are career ready: within six months of graduation, 70% are working, 11% are continuing their education, and 18% are still looking for employment or applying for additional educational opportunities.

To learn more about the UO's impact, contact us at gcr@uoregon.edu or visit gcr.uoregon.edu/oregon-

* UO's program that ensures academically-qualified Pell Grant-eligible Oregonians will have their tuition and fees paid through a combination of federal, state and university funds.

** The Oregon Opportunity Grant (OOG) is Oregon's largest state-funded, need-based grant program for college students.

The UO is an equal-opportunity, affirmative-action institution committed to cultural diversity and compliance with the Americans with Disabilities Act. This publication will be made available in accessible formats upon request.

MAKING COLLEGE AFFORDABLE

DISTRICT 33

PELL GRANT RECIPIENTS

PATHWAYOREGON* STUDENTS

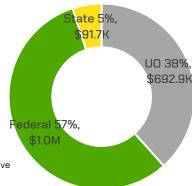
74

OREGON OPPORTUNITY **GRANT AWARDS****

146

FINANCIAL AID AWARDS

DISTRICT 33



In 2020-21 unmet financial aid need for all UO resident students was \$58.3 million

STATEWIDE

3,424

PELL GRANT RECIPIENTS

2,235

PATHWAYOREGON* STUDENTS

2,456

OREGON OPPORTUNITY **GRANT AWARDS****

8,541 FINANCIAL AID AWARDS

IN TOTAL AID

Sources: UO Institutional Research; UO Student Services and Enrollment Management; Tim Duy, Economic Impact 2020-21 Update

