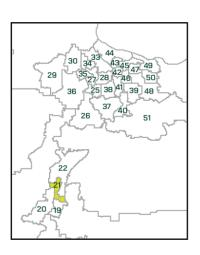
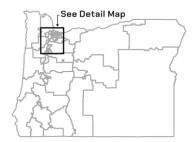
## THE DIFFERENCE DUCKS MAKE | 2022 | 10 TRICT | 2022 | 10 TRICT | 11 TRICT | 12 TRICT | 12







## BY THE NUMBERS

**DISTRICT 21** 

119

CURRENT STUDENTS

16

**DEGREES AWARDED** 

UO

**NEARLY** 22,300

**CURRENT STUDENTS** 

**NEARLY** 

5,500

DEGREES AWARDED

## **CREATING OREGON'S WORKFORCE**

**DISTRICT 21** 

R4N

**ALUMNI** 

**STATEWIDE** 

119,345

ALUMNI LIVING IN OREGON



**ECONOMIC** FOOTPRINT



**SPINOUT** COMPANIES

UO students are career ready: within six months of graduation, 70% are working, 11% are continuing their education, and 18% are still looking for employment or applying for additional educational opportunities.

To learn more about the UO's impact, contact us at gcr@uoregon.edu or visit gcr.uoregon.edu/oregon-

\* UO's program that ensures academically-qualified Pell Grant-eligible Oregonians will have their tuition and fees paid through a combination of federal, state and university funds.

\*\* The Oregon Opportunity Grant (OOG) is Oregon's largest state-funded, need-based grant program for college students.

The UO is an equal-opportunity, affirmative-action institution committed to cultural diversity and compliance with the Americans with Disabilities Act. This publication will be made available in accessible formats upon request.

## MAKING COLLEGE AFFORDABLE

**DISTRICT 21** 

PELL GRANT RECIPIENTS

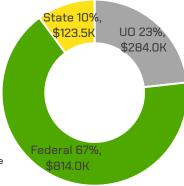
26

PATHWAYOREGON\* STUDENTS

OREGON OPPORTUNITY **GRANT AWARDS\*\*** 

FINANCIAL AID AWARDS

**DISTRICT 21** 



In 2020-21 unmet financial aid need for all UO resident students was \$58.3 million

**STATEWIDE** 

3,424

PELL GRANT RECIPIENTS

2,235

PATHWAYOREGON\*

2,456

OREGON OPPORTUNITY **GRANT AWARDS\*\*** 

8,541

FINANCIAL AID AWARDS

IN TOTAL AID

Sources: UO Institutional Research; UO Student Services and Enrollment Management; Tim Duy, Economic Impact 2020-21 Update

