


Capital Program

Overview

- 2011-13 Project Status Report
- Capital Goals
- Capital Renewal and Maintenance
- Cost Comparison
- Economic Impact
- Project Requests
- Prioritization Process
- Project Details



Previously-Approved Capital Projects: Status Report

2011-13 Biennium

Design

9 Projects

- (OSU) Student Experience Center
- (OSU) New Residence Hall
- (OSU) University Dining and Housing Upgrade
- (SOU) Science Building Deferred Maintenance

Construction

| | Projects

- (EOU) Quinn Coliseum Deferred Maintenance
- (OIT) Geothermal Demonstration Project
- (OSU) New Business Education Building
- (OSU) Memorial Union Renovation
- (OSU) Bookstore Relocation
- (OSU) Education Hall Deferred Maintenance
- (OSU) Cross Country Track Expanded Scope
- (OUS) Capital Renewal, Code, and Safety
- (UO) Earl Residence Hall Fire System
- (WOU) Natural Science Lab Annex

Completion

8 Projects

- (OIT) Portland Campus Consolidation
- (OSU) Bend Graduate Facility
- (OSU) Animal Sciences Teaching Pavilion
- (PSU) Blumel Hall Domestic Water Line
- (UO) Steam Services replacement
- (UO) Allen Hall Expansion and Remodel
- (UO) ISC2/Lewis Integrative Sciences Building
- (WOU) Todd Hall

Delayed/Withdrawn

5 Projects

- (OUS) Reserves
- (OUS) Misc. Student Building Fee Projects
- (PSU) City Tower Acquisition
- (UO) Bean Hall Exterior Preservation
- (UO) Barnhardt Hall Envelope Restoration

2007-09, 2009-11 Biennia

Design

3 Projects

- (OSU) Gill/Boathouse Remodel
- (OSU) Strand Hall Defferred Maintenance
- (UO) Erb Memorial Union Partial Renovation

Construction

| Project

· (SYS) Capital Renewal, Code, and Safety

Completion

| Project

· (OIT) Zabel hall Deferred maintenance

Delayed/Withdrawn

3 Projects

- (OSU) Biofuels Demonstration Project
- (PSU) City Tower Acquisition
- (SOU) Theatre Arts Building Expansion/Remodel

Capital Program

OUS Bond Carryforward: Status Report

Summary (by Bond Type)

Bond Type	Campus	Project Name	Carryforward Amount Request	Status
XI-G	OSU	Strand Agricultural Hall	\$6,586,000	Design
XI-G	OSU	Biofuels Demonstration Project	\$4,000,000	Pending Research Match
XI-G	SOU	Theater Arts Building Expansion and Remodel	\$0	Withdrawn for Resubmission as \$11M XI-Q
Subtotal: Article	XI-G Bonds		\$10,586,000	
XI-Q	OSU	Strand Agricultural Hall	\$4,847,000	Design
Subtotal: Article	XI-Q Bonds		\$4,847,000	
XI-F	OUS	Capital renewal, code compliance and safey	\$3,300,000	Construction
XI-F	OSU	Student Experience Center	\$42,700,000	Design
XI-F	OSU	New Residence Hall	\$19,000,000	Design
XI-F	OSU	Memorial Union East Wing Renovation	\$9,177,500	Construction
Subtotal: Article	XI-F Bonds		\$74,177,500	
Total OUS Bond Carryforward Request			\$89,610,500	

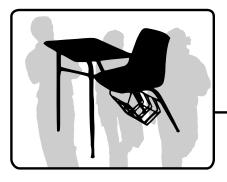
XI-G Bonds \$10.59 M XI-Q Bonds \$4.85 M

> XI-F Bonds **\$74.18 M**

Total Carryover \$89.61 M

Capital Program

Capital Planning Goals

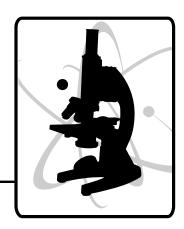



Access

Increase Capacity 40% for 40-40-20 Goal



High Quality, State-of-the-Art Facilities






Stewardship

Reinvestment, Sustainability and Safety

Economic Development

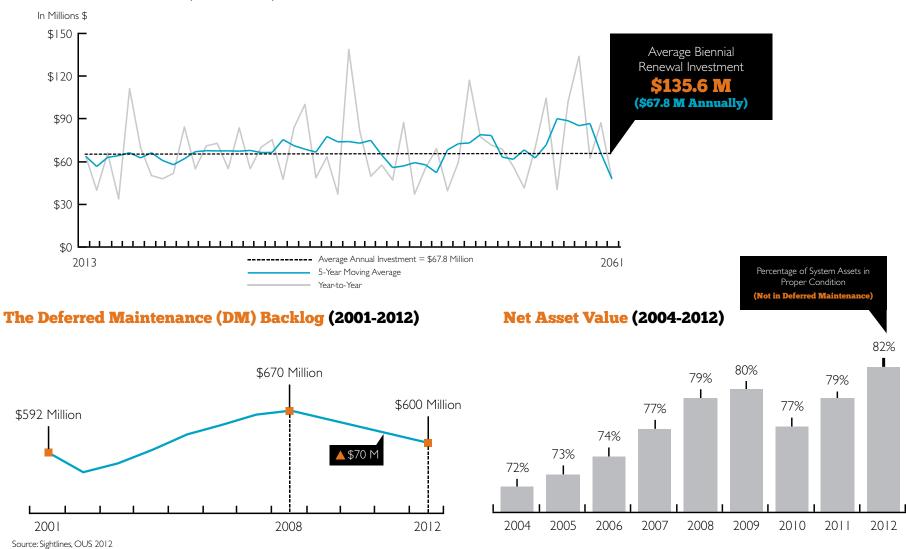
Direct Job Creation



Stewardship

OUS Capital Renewal Program Measures: E&G Only

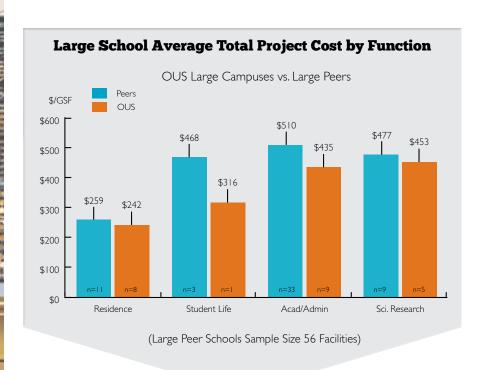
50 Year Renewal Curve (2013-2061)

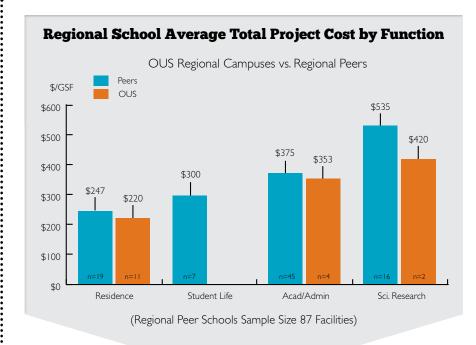


Cost Analysis

How Do We Compare To Our Peers?

Average Total Project Cost/SF by Function (Peer Comparison)





OSU · PSU · UO

EOU · OIT · SOU · WOU

Cost Analysis

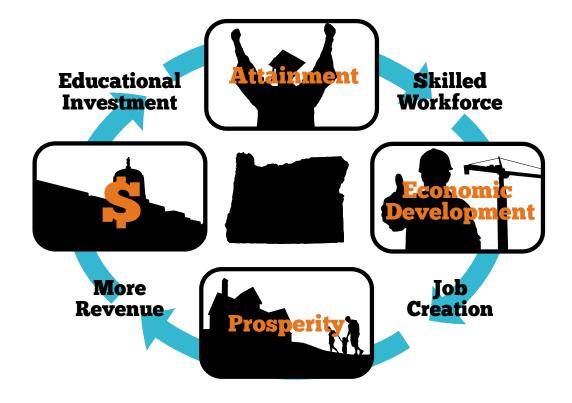
Component Lifespan Cost

Cost Comparison by Component Group – Commercial vs. University Construction

	Component Cost				fespan in Years	De	Delta	
Component Group	Good Commercial	University Construction	Cost Difference	Good Commercial	University Construction	Cost (% Diff)	Life (% Diff)	
HVAC								
Reheat Coils	\$0.56 Copper	\$0.26 E-Coated	(\$0.30)	40	40	-53%	0%	
Exhaust Duct	\$6.50	\$8.00	\$1.50	25	40	23%	60%	
Air-Handlers w/ Heat Recovery	\$7/CFM	\$8.50/CFM	\$1.50/CFM	25	30	21%	20%	
VAV vs. Chilled Beam	\$25/SF (VAV)	\$36/SF (Chilled)	\$11/SF	20	40	44%	100%	
SolarThermal	\$0	\$200/SF Panels	\$200/SF Panels	NA	NA	1.50%	NA	
oofing/Exterior Skin								
Roof Warranty	10 year	20 year	\$.50/SF Materials	15	25	23%	67%	
Flashings	Prefinished, \$6	Stainless, \$10	\$4/LF	25	60-100	66%	>140%	
Single Ply vs. Built-Up Roofing	\$11/SF (TPO)	\$13.50/SF(BUR)	\$2.50/SF	20	30	23%	50%	
Wood Siding vs. Brick	\$8/SF(Hardiplank)	\$21.00/SF(Brick)	\$13/SF	20	75	163%	275%	
oor Hardware								
Door Hardware	\$850/Opening	\$1200/Opening	\$350	10	20	41%	100%	
Door Handles/Locksets	Grade 2: \$200	Grade 1:\$300	\$100	5	10-20	50%	>100%	
Panic Hardware	Grade 2: \$400	Grade 1:\$800	\$400	5	10-20	200%	>100%	
PEX vs. CopperTubing	\$10/LF	\$25/LF	\$15/LF	30	50	150%	66%	
Lavatory Faucets	\$262 (Installed)	\$362	\$100.00	8	20	39%	150%	
nishes								
Impact Resistant Board	\$1.28/SF	\$1.86/SF	\$0.58/SF	10	20	45%	100%	
Carpet vs. Honed Concrete	\$3.50/SF	\$7/SF	\$3.50/SF	15	50	100%	233%	
evators								
(3-Stop) Wall,Ceiling and Floor Finishes, Controllers	\$60,000	\$75,000	\$15,000	10	20	25%	100%	
ectrical								
Controls	\$2.50/SF	\$4.00 /SF	\$1.50/SF	15	20	60%	33%	
Lighting	\$5/SF	\$6.50 /SF	\$1.50/SF	15	20	30%	33%	
elephone/Data & Security								
Data	\$3.00/SF	\$4.00/SF	\$1.00/SF	30	30	33%	0%	
ieneral								
Prevailing Wages	25% of Hard Costs	27.5% of Hard Costs	2.50%	NA	NA	10%	NA	
1% for Art	NA	1% Project Cost	100%	NA	NA	100%	NA	

Economic Impact

The Road to Prosperity: Educational Investment and Job Creation



2013-15 Capital Budget: Economic Impact Potential

- Potential Jobs Created¹
- Potential Economic Output²
- Potential Earnings Increase³

5,472

\$1.3 Billion

\$852 Million

¹ Based on Associated General Contractors estimate of 9 jobs per \$1 million of expenditure

² Based on Bureau of Economic Analysis' RIMS2 Model Regional Economic Output Multiplier of 2.2 per \$1 million of expenditure

³ Based on Bureau of Economic Analysis' RIMS2 Model Regional Earnings Multiplier of 1.4 per \$1 million of expenditure

Prioritization

Capital Project Prioritization: Re-Prioritization Overview

OUS/0 Capital Projec	SBHE t Prioritization		S/GBB Goal Goal
Criteria	Weight	Weight	Criteria
Board Priorities	30%	40%	Serve More Students
Cost Savings	10%		
Need	10%	20%	Previous OSBHE Prioritization
Campus Priority	20%		
Finish What We Started	5%	4007	
Use of Leveraged Dollars	15%	40%	Serve Students Better
Sustainability	10%		

Capital Budget

2013-15 Capital Construction Projects

State-Funded Projects (E&G)¹

OUS Ranking	OUS/GBB Ranking*	Campus	Project Name	Class	Туре	Project Total	State-Supported(Debt Funding	Campus-Supported Debt Funding	Other Funding**
1	1	PSU	School of Business Administration - Addition/Renovation	E&G	Add/Reno/DM	\$50,000,000	\$40,000,000	\$0	\$10,000,000
2	2	UO	Straub Hall and Earl Halls Classroom Expansion	E&G	Add/Reno	\$22,000,000	\$11,000,000	\$0	\$11,000,000
3	3	SYS	Capital Renewal Code and Safety	SYS	DM	\$30,000,000	\$30,000,000	\$0	\$0
5	4	OSU	Classroom Building and Quad	E&G	New	\$65,000,000	\$32,500,000	\$32,500,000	\$0
7	5	OSU	Cascade Campus Expansion	E&G	Acq/Reno	\$24,000,000	\$16,000,000	\$4,000,000	\$4,000,000
7	5	WOU	New College of Education Facility	E&G	New	\$18,600,000	\$17,200,000	\$0	\$1,400,000
9	7	SOU	Theatre Arts Building Expansion and Remodel	E&G	Addition	\$5,500,000	\$5,500,000	\$0	\$0
4	8	OSU	Chemical, Biological, and Environmental Engineering Building	E&G	New	\$40,000,000	\$20,000,000	\$0	\$20,000,000
Subtotal: Gl	BB Projects wit	h State Fund	ing			\$255,100,000	\$172,200,000	\$36,500,000	\$46,400,000
8	9	UO	Science Commons and Research Library Expansion/ Remodel	E&G	Add/Reno	\$16,750,000	\$8,375,000	\$0	\$8,375,000
6	10	OIT	Cornett Hall Renovation - Deferred Maintenance	E&G	DM/Renov	\$2,000,000	\$2,000,000	\$0	\$0
9	11	EOU	Eastern Learning Commons Planning/Design and Upgrades	E&G	New	\$2,000,000	\$2,000,000	\$0	\$0
4	12	PSU	Peter Stott Center Renovation and Expansion	E&G/AUX	Add/Reno/DM	\$44,000,000	\$22,000,000	\$0	\$22,000,000
3	13	SYS	Capital Renewal Code and Safety - Other E&G	E&G	DM	\$10,000,000	\$10,000,000	\$0	\$0
10	14	PSU	Neuberger Hall - Deferred Maintenance	E&G	DM	\$42,500,000	\$41,370,000	\$980,000	\$150,000
2	15	UO	Chapman Hall Renovation, Seismic Upgrade and DM	E&G	Renov/DM	\$10,250,000	\$7,375,000	\$0	\$2,875,000
11	16	UO	Huestis Hall 2nd Floor Renovation	E&G	Renov	\$8,000,000	\$4,000,000	\$0	\$4,000,000
12	17	UO	Global Studies Building	E&G	New	\$18,250,000	\$9,125,000	\$0	\$9,125,000
6	18	SYS	Research Collaboratory	E&G	New	\$5,000,000	\$5,000,000	\$0	\$0
13	19	SOU	McNeal Hall - Deferred Maintenance	E&G/SBF	DM	\$15,875,000	\$8,800,000	\$7,075,000	\$0
14	20	EOU	Inlow Deferred Maintenance - Phase 2	E&G	DM/Renov	\$4,000,000	\$3,737,000	\$263,000	\$0
Subtotal: Remaining OUS-Prioritized Projects with State Funding \$178,625,000 \$123,782,000 \$8,318,000						\$46,525,000			
Total: OUS	Projects with S	tate Funding				\$433,725,000	\$295,982,000	\$44,818,000	\$92,925,000
	·			·			<u> </u>	·	

^{*}OUS Revised Priority Ranking, as of January 9, 2013

¹Projects Withdrawn from 2013-15 Funding Consideration:

^{**&}quot;Other Funding" refers to General Funds, gift funds or other funds available to the university for that purpose

City Tower Purchase and Renovation (PSU)

[•] Co-Generation Power Plant (SOU)

Capital Budget

2013-15 Capital Construction Projects

Campus-Funded Projects (Non-E&G)

Campus	Project Name	Class	Туре	Project State Total	e-Supported Debt Funding	Campus-Supported Debt Funding	Other Funding*
OIT	InFocus Acquisition	E&G	Acq/Reno	\$10,000,000	\$0	\$10,000,000	\$0
OSU	Modular Data Center Facilities	E&G	New	\$7,000,000	\$0	\$7,000,000	\$0
OSU	Underground Communications Infrastructure	E&G	New	\$10,000,000	\$0	\$10,000,000	\$0
OSU	Real Estate Acquisitions	E&G	Acq	\$5,880,000	\$0	\$5,880,000	\$0
OSU	Housing and Dining Upgrades	AUX	Reno	\$9,500,000	\$0	\$9,500,000	\$0
PSU	Land Acquisition	AUX	Acq	\$10,000,000	\$0	\$10,000,000	\$0
SOU	Student Recreation Center	SBF	New	\$20,000,000	\$0	\$20,000,000	\$0
SOU	Cascades Hall Replacement	AUX	New	\$7,000,000	\$0	\$7,000,000	\$0
UO	Student Recreation Center Expansion and Renovation	SBF	Add/Reno	\$50,250,000	\$0	\$50,250,000	\$0
UO	University Housing Expansion	AUX	New	\$84,750,000	\$0	\$84,750,000	\$0
UO	Erb Memorial Student Union Expansion and Renovation	SBF	Add/Reno	\$84,300,000	\$0	\$84,300,000	\$0
OUS	Miscellaneous Student Building Fee Projects	SYS	All	\$20,000,000	\$0	\$20,000,000	\$0
OUS	Commercial Paper (Short Term Financing Pre-bonding)	SYS	All	\$15,000,000	\$0	\$15,000,000	\$0
OUS	Financing Agreements	SYS	All	\$20,000,000	\$0	\$20,000,000	\$0
Subtotal: Pro	Subtotal: Projects without State Funding			\$353,680,000	\$0	\$353,680,000	\$0
Total Govern	Total Governor's Balanced Budget Request			\$608,780,000	\$172,200,000	\$390,180,000	\$46,400,000
Total OUS (Total OUS (Agency) Requested Budget				\$309,482,000	\$411,998,000	\$92,925,000

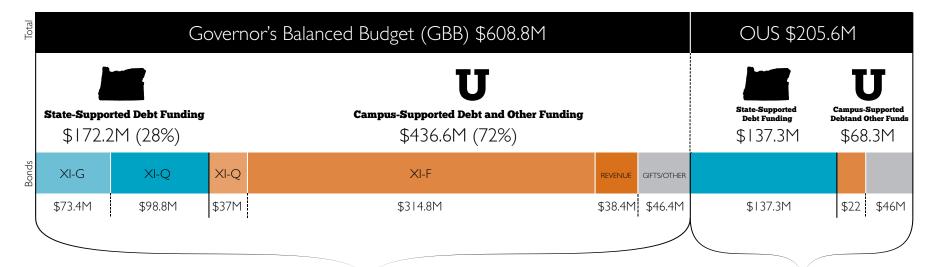
^{*&}quot;Other Funding" refers to General Funds, gift funds or other funds available to the university for that purpose

2013-15 Capital Budget Request: Project Breakdown

OREGON UNIVERSITY SYSTEM

2013-15 Capital Construction Budget Request

\$814.8M



8

State-Funded E&G Projects +

14

Campus-Funded Projects <u>12</u>

Remaining E&G
OUS Prioritized Projects



PSU

Project Profile Key



State-Funded Project

(Requesting State-Supported Bond Funds)



Campus-Funded Project

(Projects Supported by the Campus)



10-40-20

(Provides Additional Classroom Seating)



Deferred Maintenance Project

PSU: School of Business Administration - Addition/Renovation Project




PSU: Peter Stott Center Renovation and Expansion Project



PSU: Neuberger Hall Deferred Maintenance Project





OSU

Project Profile Key



State-Funded Project

(Requesting State-Supported Bond Funds)



Campus-Funded Project

(Projects Supported by the Campus)




40-40-20

(Provides Additional Classroom Seating)




Deferred Maintenance Project

OSU: Classroom Building and Quad Project



OSU: Chemical, Biological, and Environmental Engineering Building Project



OSU: Cascade Campus Expansion Project





WOU

Project Profile Key



State-Funded Project

(Requesting State-Supported Bond Funds)



Campus-Funded Project

(Projects Supported by the Campus)



40-40-20

(Provides Additional Classroom Seating)



Deferred Maintenance Project

WOU: New College of Education Project



WOU: New College of Education Project

Governor's Executive Order No. 12-16

Promoting wood products in commerce as a green building material, encouraging innovative uses of wood products and increasing markets for Oregon wood products.

College of Education: Design Response


- Wood Vertical Framing, Horizontal Floor and Roof Beams
- Cross-Laminated Timber (CLT) Decking
- Wood Construction Finish Work
- LEED Gold day lighting, air quality and occupant comfort

Design Innovation

Green Building Oregon Wood Products









Project Profile Key



State-Funded Project

(Requesting State-Supported Bond Funds)



Campus-Funded Project

(Projects Supported by the Campus)




40-40-20

(Provides Additional Classroom Seating)



Deferred Maintenance Project


UO: Straub and Earl Halls Classroom Expansion Project




UO: Science Library Expansion and Remodel Project



UO: Chapman Hall Renovation, Seismic, and Deferred Maintenance Project




UO: Huestis Hall 2nd Floor Renovation



UO: Global Studies Building





SOU

Project Profile Key



State-Funded Project

(Requesting State-Supported Bond Funds)



Campus-Funded Project

(Projects Supported by the Campus)




10-40-20

(Provides Additional Classroom Seating)




Deferred Maintenance Project

SOU: Theatre Arts Building Expansion and Remodel Project



SOU: McNeal Hall Deferred Maintenance Project







Project Profile Key



State-Funded Project

(Requesting State-Supported Bond Funds)



Campus-Funded Project

(Projects Supported by the Campus)



40-40-20


(Provides Additional Classroom Seating)



Deferred Maintenance Project

OIT: Cornett Hall Renovation – Planning and Design Project





EOU

Project Profile Key



State-Funded Project

(Requesting State-Supported Bond Funds)



Campus-Funded Project

(Projects Supported by the Campus)




40-40-20

(Provides Additional Classroom Seating)




Deferred Maintenance Project

EOU: Eastern Learning Commons Planning/Design/Infrastructure Project



EOU: Inlow Hall Deferred Maintenance Project, Phase II





OUS

Project Profile Key



State-Funded Project

(Requesting State-Supported Bond Funds)



Campus-Funded Project

(Projects Supported by the Campus)




40-40-20

(Provides Additional Classroom Seating)



Deferred Maintenance Project

OUS: Capital Renewal, Code and Safety



OUS: Research Collaboratory Project

