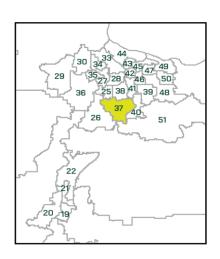
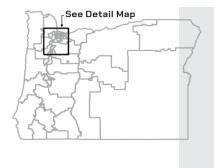
THE DIFFERENCE DUCKS MAKE | 2023





BY THE NUMBERS

DISTRICT 37

UO

405

23,200

CURRENT STUDENTS

CURRENT STUDENTS

104

5.300

DEGREES AWARDED

DEGRÉES AWARDED

CREATING OREGON'S WORKFORCE

DISTRICT 37

STATEWIDE

3,161 ALUMNI

120,927

ALUMNI LIVING IN OREGON



\$2.6B

ECONOMIC FOOTPRINT



29

SPINOUT COMPANIES

82% of recent graduates are working, attending school, or performing some type of intensive service (e.g., Peace Corps). Among UO's top 10 peer institutions, only two report a higher percentage of recent graduates

To learn more about the UO's impact, contact us at gcr@uoregon.edu or visit gcr.uoregon.edu/oregon-

* UO's program that ensures academically-qualified Pell Grant-eligible Oregonians will have their tuition and fees paid through a combination of federal, state and university funds.

** The Oregon Opportunity Grant (00G) is Oregon's largest state-funded, need-based grant program for college students.

The UO is an equal-opportunity, affirmative-action institution committed to cultural diversity and compliance with the Americans with Disabilities Act. This publication will be made available in accessible formats upon request.

MAKING COLLEGE AFFORDABLE

DISTRICT 37

69

PELL GRANT RECIPIENTS

46

PATHWAYOREGON* STUDENTS

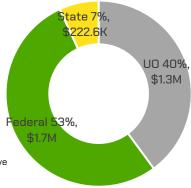
63

OREGON OPPORTUNITY GRANT AWARDS**

305

FINANCIAL AID AWARDS

DISTRICT 37



In 2021–22 unmet financial aid need for all UO resident students was \$62.9 million

STATEWIDE

3,346

PELL GRANT RECIPIENTS

2,082

PATHWAYOREGON* STUDENTS

3,030

OREGON OPPORTUNITY GRANT AWARDS**

8,601 FINANCIAL AID AWARDS

\$120M

Sources: UO Institutional Research; UO Student Services and Enrollment Management; Tim Duy, Economic Impact 2020-21 Update

