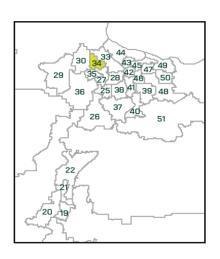
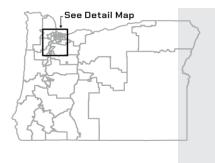
## THE DIFFERENCE DUCKS MAKE | 2023





## BY THE NUMBERS

**DISTRICT 34** 

UO

441

CURRENT STUDENTS

23,200

**CURRENT STUDENTS** 

87

DEGREES AWARDED

NEARLY

5,300

**DEGREES AWARDED** 

## CREATING OREGON'S WORKFORCE

**DISTRICT 34** 

**STATEWIDE** 

**2,320**ALUMNI

120,927

ALUMNI LIVING IN OREGON



\$2.68

ECONOMIC FOOTPRINT



29

SPINOUT COMPANIES

82% of recent graduates are working, attending school, or performing some type of intensive service (e.g., Peace Corps). Among UO's top 10 peer institutions, only two report a higher percentage of recent graduates

To learn more about the UO's impact, contact us at gcr@uoregon.edu or visit gcr.uoregon.edu/oregon-

\* UO's program that ensures academically-qualified Pell Grant-eligible Oregonians will have their tuition and fees paid through a combination of federal, state and university funds.

\*\* The Oregon Opportunity Grant (00G) is Oregon's largest state-funded, need-based grant program for college students.

The UO is an equal-opportunity, affirmative-action institution committed to cultural diversity and compliance with the Americans with Disabilities Act. This publication will be made available in accessible formats upon request.

## MAKING COLLEGE AFFORDABLE

**DISTRICT 34** 

64

PELL GRANT RECIPIENTS

**50** 

PATHWAYOREGON\* STUDENTS

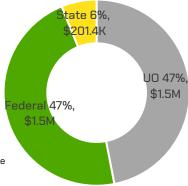
**56** 

OREGON OPPORTUNITY GRANT AWARDS\*\*

308

FINANCIAL AID AWARDS

**DISTRICT 34** 



In 2021–22 unmet financial aid need for all UO resident students was \$62.9 million

**STATEWIDE** 

3,346

PELL GRANT RECIPIENTS

2,082

PATHWAYOREGON\* STUDENTS

3,030

OREGON OPPORTUNITY GRANT AWARDS\*\*

**8,601** FINANCIAL AID AWARDS

\$120M

Sources: UO Institutional Research; UO Student Services and Enrollment Management; Tim Duy, Economic Impact 2020-21 Update

