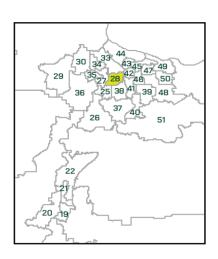
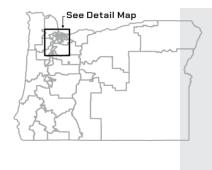
THE DIFFERENCE DUCKS MAKE | 2023





BY THE NUMBERS

DISTRICT 28

UO

377

CURRENT STUDENTS

23,200

CURRENT STUDENTS

91

DEGREES AWARDED

NEARLY

5,300

DEGREES AWARDED

CREATING OREGON'S WORKFORCE

DISTRICT 28

STATEWIDE

4,114ALUMNI

120,927

ALUMNI LIVING IN OREGON



\$2.6B

ECONOMIC FOOTPRINT



29

SPINOUT COMPANIES

82% of recent graduates are working, attending school, or performing some type of intensive service (e.g., Peace Corps). Among UO's top 10 peer institutions, only two report a higher percentage of recent graduates

To learn more about the UO's impact, contact us at gcr@uoregon.edu or visit gcr.uoregon.edu/oregon-

* UO's program that ensures academically-qualified Pell Grant-eligible Oregonians will have their tuition and fees paid through a combination of federal, state and university funds.

** The Oregon Opportunity Grant (OOG) is Oregon's largest state-funded, need-based grant program for college students.

The UO is an equal-opportunity, affirmative-action institution committed to cultural diversity and compliance with the Americans with Disabilities Act. This publication will be made available in accessible formats upon request.

MAKING COLLEGE AFFORDABLE

DISTRICT 28

46

PELL GRANT RECIPIENTS

3

PATHWAYOREGON* STUDENTS

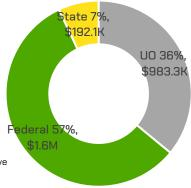
46

OREGON OPPORTUNITY GRANT AWARDS**

270

FINANCIAL AID AWARDS

DISTRICT 28



In 2021–22 unmet financial aid need for all UO resident students was \$62.9 million

STATEWIDE

3,346

PELL GRANT RECIPIENTS

2,082

PATHWAYOREGON* STUDENTS

3,030

OREGON OPPORTUNITY GRANT AWARDS**

8,601 FINANCIAL AID AWARDS

\$120M

Sources: UO Institutional Research; UO Student Services and Enrollment Management; Tim Duy, Economic Impact 2020-21 Update

