O UNIVERSITY OF OREGON Snapshot 2014 Fast facts for decision makers

The University of Oregon, established by the Oregon legislature in 1872, is a premier public research university that serves its students and the people of Oregon, the nation, and the world through the creation and transfer of knowledge in the liberal arts, the natural and social sciences, and the professions. It is one of only two universities in the greater Pacific Northwest selected for membership in the prestigious Association of American Universities, a group of sixty-two leading public and private research universities in the United States and Canada.

Designated by the Carnegie Foundation as a top-tier research university, the UO offers 225 degree and certificate programs and hosts nearly thirty research centers, institutes, and core research facilities. With applications continuing to set records each year, the UO last fall welcomed its most well prepared and diverse freshman class.

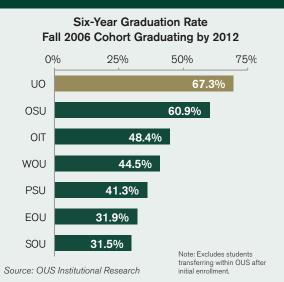
As of July 1, 2014, the UO will be an independent public body governed by a board of trustees chaired by telecommunications industry veteran Charles Lillis, Ph.D. '72. Governor John Kitzhaber appointed the board members, who were confirmed by the Oregon Senate on November 21, 2013.

UO President Michael R. Gottfredson leads the university as its seventeenth president. His administration's immediate priorities include expanding affordable access for Oregonians, advancing the university's research mission, and preparing for a strategic fundraising campaign.

STUDENTS: FALL 2013

	UO	OUS
Fall 2013 headcount	24,548	103,074
Total FTE enrollment	23,230	83,483
Undergraduate headcount	20,808	87,031
Percent 25 or older	8.5%	25.9%
Percent part-time (< 12 hours)	9.2%	25.7%
Graduate and professional headcount	3,740	16,043
Master's, postbaccalaureate	2,036	11,673
Doctoral, first professional	1,704	4,370
New community college transfers	650	5,257
Entering Freshman Profile		
Average high school GPA	3.60	3.49
Average SAT math score	562	540
Average SAT verbal score	555	533
Percentage Oregon first-time freshmen receiving Pell grants	37.1%	39.3%
receiving r en grants		
Headcount by Race or Ethnicity		
American Indian and Alaska Native	147	1,067
Asian	1,247	5,764
Black/African American	468	2,168
Hispanic/Latino	1,878	7,912
Native Hawaiian/Pacific Islander	116	631
White	15,890	66,884
Two or more races	1,263	4,432
Unknown	593	5,533
International	2,946	8,683

UNIVERSITY SYSTEM COMPARISONS



DEGREES AND CERTIFICATES 2012–13

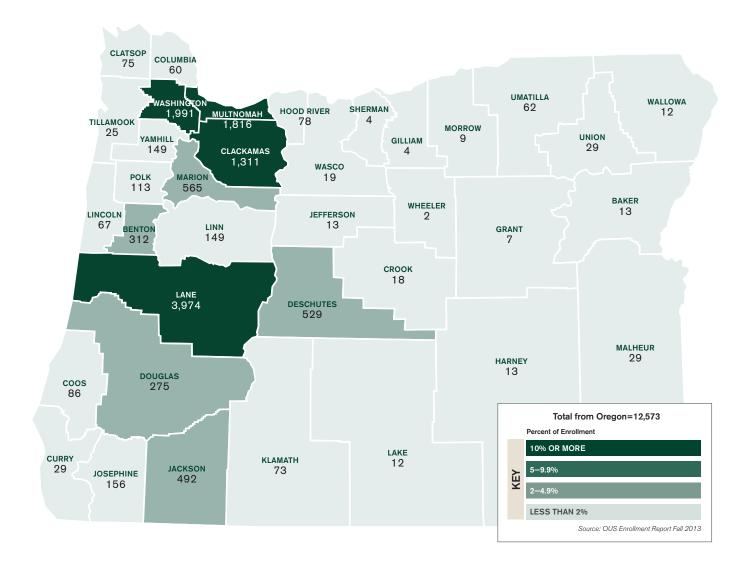
	UO	OUS	% of OUS
TOTAL	6,221	22,606	27.5%
Bachelor's	4,622	16,176	28.6%
Master's	949	3,905	24.3%
Doctoral	169	460	36.7%
First professional	149	289	51.6%
Certificates	332	1,776	18.7%
Source: OUS Institutional	Research deg	gree reports	

Source: UO Institutional Research, OUS Enrollment Report Fall 2013

OREGON UNIVERSITY ACRONYMS

EOU: Eastern Oregon University PSU: Portland State University OIT: Oregon Institute of Technology SOU: Southern Oregon University OSU: Oregon State University UO: University of Oregon OUS: Oregon University System WOU: Western Oregon University

ENROLLMENT BY OREGON COUNTY, FALL 2013



FACULTY: FALL 2013

	Headcount	FTE
Tenured and tenure-track faculty	719	700
Full professor	255	248
Associate professor	258	249
Assistant professor	199	198
Senior instructor	7	6
Instructor or lecturer	704	596
Adjunct or visiting	503	283
Retired or emeritus	105	56
Total faculty	2,031	1,635
Student-faculty ratio		19:1

Consistent with national reporting guidelines, the student-faculty ratio is calculated as the ratio of full-time equivalent students (full time plus one-third part time) to full-time equivalent instructional faculty (full time plus one-third part time).

Source: UO Institutional Research

AVERAGE FACULTY COMPENSATION TO PEER AVERAGE

	Salary	Salary and Benefits
2003-04	81.6%	87.9%
2004–05	79.8%	85.9%
2005-06	81.4%	90.9%
2006-07	83.8%	95.5%
2007-08	84.2%	94.4%
2008-09	89.1%	99.7%
2009-10	83.1%	89.7%
2010-11	84.5%	91.2%
2011-12	86.5%	95.7%
2012-13	85.1%	93.4%

Compensation reflects the weighted average for professors, associate professors, and assistant professors expressed as a percentage of the average of UO's eight established peers, as defined by OUS.

Source: UO Institutional Research

RESIDENT UNDERGRADUATE STUDENT BUDGET 2013–14

Tuition and fees \$9,703

Room and board \$10,774 Books and supplies \$1,050 Personal and transportation

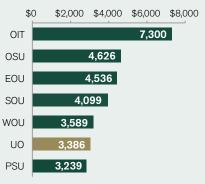
\$2,430

TOTAL \$23,957

Source: UO Office of Financial Aid and Scholarships

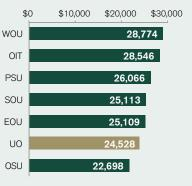
UNIVERSITY SYSTEM COMPARISONS

State Support in 2013–14 per Fundable Student FTE



Excludes statewide services. Allocations are based on fundable student count, average discipline costs, and funding for targeted programs. *Source: 2012–13 OUS Budget Report Summary, 2013 Supplement*

Average Debt at Graduation per Borrower, Class of 2012



Source: OUS Institutional Research

ANNUAL TUITION AND FEES: 2013–14

Undergraduate resident \$9,703

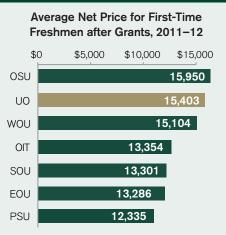
Undergraduate nonresident \$29,788

Graduate resident \$15,307

Graduate nonresident \$23,839

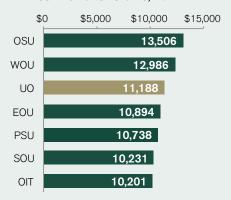
Tuition and fee rates are based on 15 credit hours for undergraduates and 12 credit hours for graduates. *Source: UO Institutional Research*

UNIVERSITY SYSTEM COMPARISONS



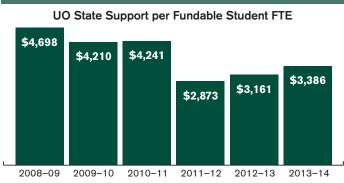
Average price for first-time, full-time, in-state students who receive any grant or aid. *Source: IPEDS*

Average Net Price for Low-Income Freshmen after Grants. 2011–12



Average price for first-time, full-time, in-state students who have a family income between \$0 and \$30,000. *Source: IPEDS*

STATE SUPPORT



Source: OUS Budget Report Summaries

¹ Tuition and fees break down as follows (all dollars in thousands):

 Resident
 \$115,334

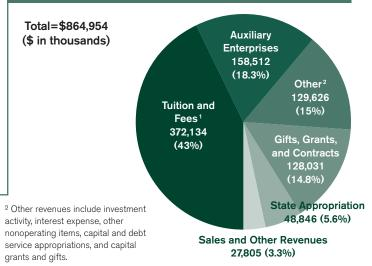
 Nonresident
 \$242,527

 Other
 \$14,273

 TOTAL
 \$372,134

Resident tuition revenue includes nonresidents who are assessed resident tuition due to a GTF appointment. Other tuition revenue includes family and staff fee, honors differential, summer session, fee remissions, and matriculation fees.

SOURCES OF REVENUE: FY14 PROJECTIONS

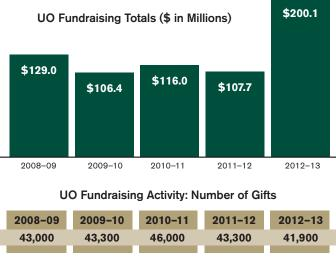


Source: UO Institutional Research

University of Oregon | Government and Community Relations | 541-346-5020 | gcr.uoregon.edu | April 2014

FUNDRAISING

Private donations continue to play a major role in supporting the university's mission of teaching, research, and public service. Fiscal year 2013 was an extraordinary year by all accounts. With over \$200 million in new commitments, the second-best year on record, the donor community continues to demonstrate its confidence, enthusiasm and affection for the university. With the strong momentum in philanthropic support over the past several years, the university is nearing the final stages of preparation for the public phase of the next campaign.



Source: UO Office of Development

GRADUATE PROGRAMS RANKED IN THE TOP 20 OR TOP 20 PERCENT

Landscape architecture

Geological Sciences

School Psychology

Special Education

Legal Research and Writing

Geography

Psychology

Physics

Architecture and Allied Arts

Architecture: sustainable design Interior architecture

College of Arts and Sciences

Anthropology Biology Comparative Literature Creative Writing

College of Education

- Education Counseling Psychology
- School of Law Conflict and Dispute Resolution Environmental Law

Lundquist College of Business

MBA: Sustainable Business Practices Sports Marketing

Sources: (1) DesignIntelligence, rankings 2012, 2013, 2014 (2) Academic Analytics (3) National Research Council 2010 (highest ranking on characteristics rated by faculty members in the field as most important) (4) Poets and Writers, 2012 MFA rankings (5) U.S. News & World Report: Best Graduate Schools 2014 (6) Sports Business International magazine, 2013 Postgraduate Sports Course Rankings

(7) Net Impact and Corporate Knights

RESEARCH AND OTHER SPONSORED EXPENDITURES

	Total Sponsored Activity (\$ in Millions)	Sponsored Activity per Faculty (\$)
FY03	\$75.9	\$120,482
FY04	\$85.3	\$139,414
FY05	\$86.4	\$138,214
FY06	\$95.7	\$150,760
FY07	\$98.7	\$154,675
FY08	\$101.3	\$157,854
FY09	\$110.3	\$171,041
FY10	\$115.6	\$175,166
FY11	\$124.7	\$182,779
FY12	\$121.7	\$174,610
FY13	\$120.4	\$168,377

"Faculty" in the above calculation reflects tenure-related faculty. Source: UO Institutional Research

RETURN ON RESEARCH THROUGH LICENSING INCOME



The University of Oregon ranks among the top twenty universities in the U.S. for percentage return on research through licensing and innovation. Source: UO Office for Research, Innovation, and Graduate Education

CAPITAL PROJECTS

Recently Completed

Huestis basement expansion	
Hatfield-Dowlin Complex (athletics facilities expansion)	
Current Projects-Construction Phase	
Straub Hall remodel	
Straub Hall classroom expansion	
Student Recreation Center expansion and renovation	
Current Projects-Design Phase	
Allan Price Science Commons and Research Library expansion and remodel	

University housing central kitchen and woodshop

Invention Green House

Erb Memorial Union expansion and remodel

Source: UO Campus Planning

DEGREE OFFERINGS BY COLLEGE

	Bachelor's	Master's	Doctoral	Certificate		Bachelor's	Master's	
School of Architecture and Allied Arts								Ì
Architecture					Metalsmithing and Jewelry			
Art					Museum Studies			
Art History					New Media and Culture			
Arts Management					Nonprofit Management			ĺ
Ceramics					Oregon Leadership in Sustainability			
Community and Regional Planning					Painting			
Digital Arts					Photography			
Ecological Design					Planning, Public Policy and Management			
Fibers					Printmaking			
Historic Preservation					Product Design			
Interior Architecture					Public Administration			
Landscape Architecture		٠			Sculpture			
Material and Product Studies					Technical Teaching in Architecture			
College of Arts and Sciences								
Anthropology					History			
Applied Physics					Human Physiology			
Asian Studies					Humanities			
Biochemistry					International Studies			
Biology					Italian			
Chemistry		٠			Japanese			
Chinese					Judaic Studies			
Cinema Studies					Latin American Studies			
Classics		٠			Linguistics			
Comparative Literature		٠			Marine Biology			
Computer and Information Science		٠			Mathematics			
Creative Writing		٠			Mathematics and Computer Science			
East Asian Languages and Literatures		٠			Medieval Studies			
Economics		۲			Philosophy		۲	
English		٠			Physics			
Environmental Science					Political Science			
Environmental Studies		٠			Psychology			
Environmental Sciences, Studies, and Policy					Religious Studies			
Ethnic Studies					Romance Languages		٠	
Film Studies					Russian, East European, and			
Folklore					Eurasian Studies		•	
French					Second-Language Acquisition and Teaching			
General Science					Sociology		٠	
General Social Science					Spanish			
Geography			٠		Theater Arts	•	٠	
Geological Sciences					Women's and Gender Studies	•		
German			۲		Writing, Public Speaking, and Critical			

Source: UO Institutional Research

DEGREE OFFERINGS BY COLLEGE (CONTINUED)

	Bachelor's	Master's	Doctoral	Certificate		Bachelor's	Master's	Certificate
Lundquist College of Business								
Accounting		•			General Business			
Business Administration					Global Management			
Decision Sciences		۲			Management			
Finance		٠			Marketing			
College of Education								
Communication Disorders					Elementary			
Communication Disorders and Sciences		۲			English Speakers Other Languages			
Continuing Administrator–Superintendent					English Speakers Other Languages-			
Counseling Psychology					Bilingual			
Counseling, Family, and Human Services		۲			Family and Human Services			
Critical and Sociocultural Studies					Initial Administrator			
in Education					Integrated Teaching			
Curriculum and Teacher Education		٠			Middle-Secondary Education			
Curriculum and Teaching		٠			Music Education			
Early Intervention–Early Childhood					Online Learning			
Special Education					School Psychology		•	
Educational Foundations	•				Special Education		•	
Educational Leadership		•	٠		Special Education: Rehabilitation			
School of Journalism and Communication	r							
Communication Ethics					Journalism: News-Editorial			
Journalism		۲			Journalism: Public Relations			
Journalism: Advertising		۲			Media Studies		•	
Journalism: Magazine		٠			Multimedia Journalism		•	
Journalism: Media Studies					Strategic Communication			
School of Music and Dance								
Dance					Music: Jazz Studies			
Intermedia Music Technology		٠			Music Performance			
Music					Musicology		•	
Music Composition		۲			Music: Piano Pedagogy			
Music: Conducting		٠			Music: Preteacher Licensure			
Music Education		٠			Music Theory			
School of Law								
Conflict and Dispute Resolution					Environmental and Natural Resources Law			
					Law			
Graduate School					TOTAL PROGRAM AREAS	77	77 4	5 <mark>26</mark>
Interdisciplinary Studies:								
Applied Information Management		•						
Interdisciplinary Studies:								
Individualized Programs								

Source: UO Institutional Research

An equal-opportunity, affirmative-action institution committed to cultural diversity and compliance with the Americans with Disabilities Act. This publication will be made available in accessible formats upon request. ©2014 University of Oregon MC0414-181cb