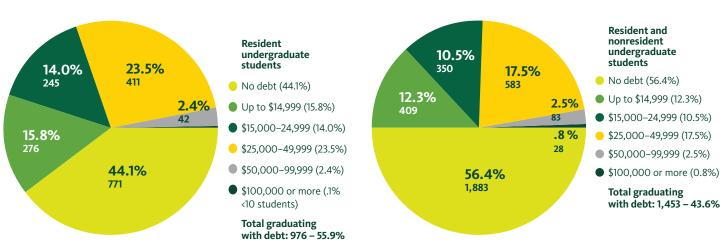
Fast Facts: Student Aid

Distribution of student aid by category, academic year 2016-17

		Resident lergraduate Paid Amt.		nresident ergraduate Paid Amt.	-	Resident iraduate Paid Amt.		onresident Graduate Paid Amt.	No.	Total Paid Amt.
Federal aid	6,652	\$70,072,410	2,565	\$65,954,768	581	\$13,151,894	832	\$21,614,569	10,630	\$170,793,641
Federal Pell Grant	4,177	\$17,177,230	862	\$3,482,582	NA	_	NA	_	5,039	\$20,659,812
Federal Supplemental Educational Opportunity Grant (SEOG)	1,533	\$1,483,534	218	\$207,261	NA	_	NA	_	1,751	\$1,690,795
Federal Work Study	1,006	\$1,430,791	147	\$206,278	49	\$50,441	94	\$115,232	1,296	\$1,802,742
Federal Direct Loan (subsidized)	4,174	\$17,177,613	1,729	\$7,226,310	NA	_	NA	_	5,903	\$24,403,923
Federal Direct Loan (unsubsidized)	4,193	\$16,700,966	1,987	\$6,556,764	560	\$9,432,227	806	\$13,538,740	7,546	\$46,228,697
Federal Perkins Loan	1,575	\$2,576,555	386	\$637,972	NA	_	NA	_	1,961	\$3,214,527
Direct PLUS Loans-Parent	1,187	\$13,491,624	1,485	\$47,637,601	_	_	_	_	2,672	\$61,129,225
Direct PLUS Loans- Graduate/Professional	8	\$24,167	_	_	297	\$3,627,006	457	\$7,955,628	762	\$11,606,801
State aid*	3,318	\$9,385,227	17	\$24,750	9	\$106,228	NA	_	3,344	\$9,516,205
Institutional aid	5,679	\$28,318,096	1,818	\$11,684,019	277	\$2,653,498	712	\$6,839,207	8,486	\$49,494,820
Other aid	297	\$3,403,807	357	\$9,032,019	15	\$210,192	21	\$404,403	690	\$13,050,421
Total	8,321	\$111,179,540	3,872	\$86,695,556	716	\$16,121,812	1,244	\$28,858,179	14,153	\$242,855,087

^{*} Student residency and level are based on first enrollment of academic year. Students may transition in residency and/or level, which may result in reporting anomalies, e.g., a graduate student receiving funding that is specific to undergraduate students, or a nonresident student receiving funding that is specific to Oregon residents.

Undergraduate student debt at graduation, 2016-17



Of those graduating with debt, the average amount was \$26,164

Fast Facts: Student Profile

DEGREES AND CERTIFICATES UNDERGRADUATE AND GRADUATE ENROLLMENT BY RESIDENCY 2016-17 FALL 2017 Oregon public UO as

	UO	tour-year universities	percent of total		Jndergraduate	Graduate	Total	
Bachelor's	4,777	17,759	26.9%	10,414		1,276	11,690	Resident
Master's	932	4,063	22.9%	6,640	TTTTT	1,902	8,542	Nonresident
Doctoral	200	551	36.3%		2,297	451	2,748	International
First Profession	al 105	232	45.3%		C,L31	401	L,170	International
Graduate Total	1,237	4,846	25.5%		19,351	3,629	22,980	Total
Source: HECC Research	and Data							

TOP ORE	GON FEE	DER HIGH	SCHOOLS
FALL 20	17		

IALL LOTI	Freshmen	All Student
South Eugene High School (Eugene)	65	389
Sheldon High School (Eugene)	51	268
Lincoln High School (Portland)	55	251
Sunset High School (Beaverton)	45	219
Westview High School (Portland)	42	209
Churchill High School (Eugene)	54	206
West Linn High School (West Linn)	48	188
Grant High School (Portland)	47	187
Lake Oswego High School (Lake Oswego)	45	184
Southridge High School (Beaverton)	29	179
Cleveland High School (Portland)	38	172
Jesuit High School (Portland)	40	168
Lakeridge High School (Lake Oswego)	37	162
Summit High School (Bend)	37	162
Willamette High School (Eugene)	25	157
Springfield High School (Springfield)	33	144
Thurston High School (Springfield)	21	134
Tualatin High School (Tualatin)	29	132
Wilson High School (Portland)	24	129
Beaverton High School (Beaverton)	32	125
Central Catholic High School (Portland)	40	120
Clackamas High School (Clackamas)	26	120
Tigard High School (Tigard)	26	117
Sherwood High School (Sherwood)	21	111
Marist High School (Eugene)	13	110
North Eugene High School (Eugene)	17	100
Roseburg High School (Roseburg)	15	96
Bend High School (Bend)	17	92
Wilsonville High School (Wilsonville)	18	87
Ashland High School (Ashland)	9	85

Aloha High School (Beaverton)	20	80
Saint Marys Academy (Portland)	32	78
Corvallis High School (Corvallis)	24	76
Sprague High School (Salem)	15	76
West Salem High School (Salem)	13	76
South Salem High School (Salem)	14	75
David Douglas High School (Portland)	19	74
Oregon City High School (Oregon City)	16	73
North Medford High School (Medford)	8	72
Crescent Valley High School (Corvallis)	20	68
TRANSFERS FROM OREGON COMMU	NITY COLL	EGES

ue Mountain Community College	34
ntral Oregon Community College	108
emeketa Community College	166
ackamas Community College	119
atsop Community College	21
lumbia Gorge Comm College	10
amath Community College	30
ne Community College	1122
n-Benton Community College	109
. Hood Community College	71
rtland Community College	445
gue Community College	80
uthwestern Oregon Comm College	55
amook Bay Comm College	1
easure Valley Comm College	12
npqua Community College	90

certificates, and degrees through its intergovernmental agreement with Portland Community College (PCC). Transfers from OCCC are reported under PCC. Source: Oregon Impact data

Source for all data: UO Institutional Research unless otherwise indicated.

The University of Oregon is an equal-opportunity, affirmative-action institution committed to cultural diversity and compliance with the Americans with Disabilities Act. This publication will be made available in accessible formats upon request. ©2018 University of Oregon MC0318-022218-B53419

Fast Facts for Policymakers



April 2018

The Oregon

statehood

Morrill Act

establishes

higher education

University of



UO grants first access

GI Bill expands to higher

Higher Education Act establishes aid programs

Our request: Affirm the

university education and

Note: Detailed distribution data does not sum to total 'Met Need' because these amounts have been capped so that paid aid does not exceed need for an individual student. In addition, not all types of federal aid are listed.

Fast Facts: Pell Grants Go Further at UO

Pell Grant facts	Resident undergraduates	Nonresident undergraduates	All undergraduates	
Recipients	4,177	862	5,039	
Percent of population	36.9%	9.0%	24.1%	
Total amount paid	\$17,177,230	\$3,482,582	\$20,659,812	

Academic year 2016-17

ACADEMIC YEAR 2016-17

Number of students

with need

Met need

Unmet need

individual student.

PathwayOregon serves more deserving students every year All PathwayOregon students Entering PathwayOregon freshmen

Resident Nonresident

undergraduate undergraduate

\$130,792,154

\$82,039,219

\$48,752,935

PathwayOregon ensures that academically qualified Federal Pell Grant-eligible Oregonians will have their University of Oregon tuition and fees paid with a combination of federal, state, and university funds. But we go one step further: we combine this aid with advising and support services to help these students succeed.

Fast Facts: **Research and Innovation**

UO'S GROWING FAMILY OF STARTUP COMPANIES

Avant Assessment, LLC Cascade Prodrug, Inc.

Cogmetric

Crystal Clear Technologies, Inc.

Dune Sciences, Inc.

EdImagine (Portland)

EduTech Chicago (Chicago, IL)

Electrical Geodesics. Inc.

Eugene Software Solutions, LLC

Floragenex, Inc. (Portland) Hop Skip Technologies

Inflexion

Insignia Health, LLC (Portland and Minnetonka, MN)

Journalistic Learning Ventures

Lingro Learning (New York, NY)

mAbDx, Inc.

Located in Eugene/Springfield area unless otherwise indicated

MitoSciences. Inc.

NemaMetrix

Oregon PDF in Health and Performance

On Time Systems, Inc.

ParaTools, Inc.

Perpetua Power Source Technologies, Inc. (Corvallis)

Personal Technologies, LLC

Phylagen (San Francisco, CA)

RW Collins Publishing

SNPsaurus

Steiner Locus

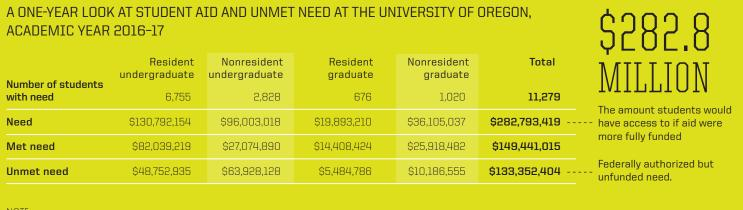
Sun Mathematics

SupraSensor Technologies (Corvallis)

The FIND Program

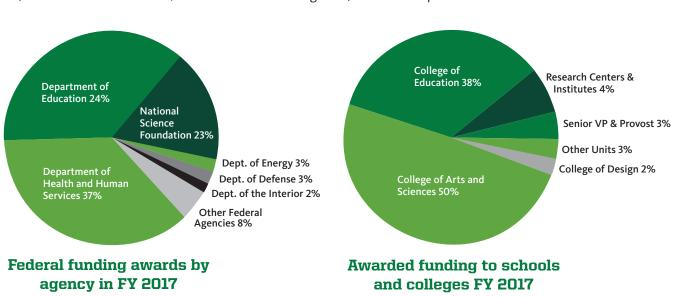
Thought Cycle

In 2017–18, UO researchers earned \$117 million in research grants, at which 84 percent were federal funds.



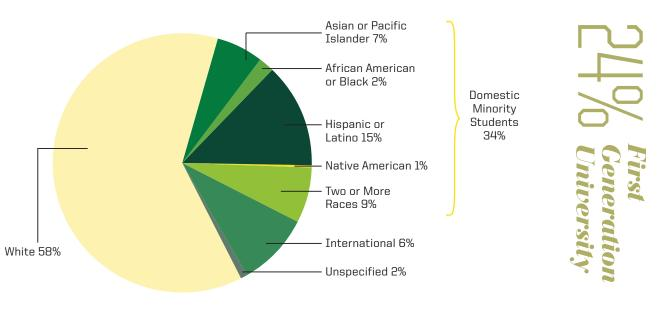
Student residency and level are based on first enrollment of academic year. Students may transition in residency and/or level, which may result in reporting anomalies, e.g. a graduate student receiving funding that is specific to undergraduate students, or a nonresident student receiving funding Detailed distribution data does not sum to total 'Met Need' because these amounts have been capped so that paid aid does not exceed need for an

2,828

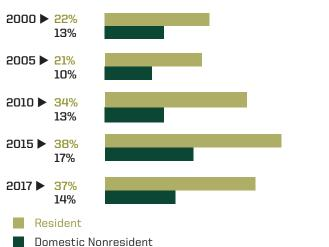


Fast Facts: Student Profile

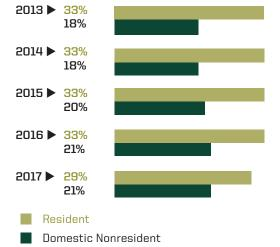
RACIAL-ETHNIC DIVERSITY AMONG ENTERING FRESHMEN



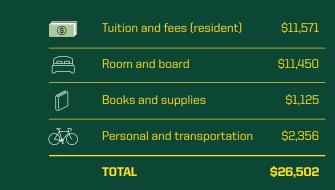
ENTERING FRESHMEN WHO ARE PELL-ELIGIBLE



FIRST-GENERATION ENTERING FRESHMEN



UNDERGRADUATE STUDENT BUDGET 2017-18



TUITION AND FEES

\$11,571 Undergraduate resident Undergraduate nonresident \$34,611

Source: UO Office of the Vice President for Research and Innovation